# PD6801 Explosion-Proof Loop-Powered Feet & Inches Level Meter

**Data Sheet** 



- Fully-Approved Explosion-Proof Loop-Powered Feet & Inches Level Meter
- 4-20 mA Input with ±0.03% Accuracy
- 3.0 Volt Drop (6.0 Volt Drop with Backlight)
- Easy Field Scaling in Engineering Units without Applying an Input
- 0.6" (15.2 mm) Feet & Inches Main Display With 1/8 or 1/16 Resolution
- 0.4" (10.2 mm) 7 Alphanumeric Characters Secondary Display for Tag, Volume, or Percent
- Display Level in Feet & Inches and Volume, Percent or Decimal Height Simultaneously
- Display Mountable at 0°, 90°, 180°, & 270°
- SafeTouch Through-Glass Button Programming
- 20-Segment Tank Side Level Indicator Bargraph
- Open Collector Output Assignable to High or Low Alarm
- HART<sup>®</sup> Protocol Transparent
- Loop or External DC-Powered Backlight Standard
- Operating Temperature Range: -40 to 75°C (-40 to 167°F)
- Installation Temperature Range: -55 to 75°C (-67 to 167°F)
- CSA Certified as Explosion-Proof / Dust-Ignition-Proof / Flame-Proof
- ATEX and IECEx Certified as Explosion-Proof
- Conformal Coated PCBs for Dust and Humidity Protection
- Password Protection
- 32-Point Linearization
- Wide Viewing Angle
- Built-In Flange for Wall or Pipe Mounting
- Explosion-Proof, IP68, NEMA 4X Die-Cast Aluminum & Stainless Steel Enclosures
- Two 3/4" NPT or M20 Conduit Openings
- 2" U-Bolt Kit Available
- 3-Year Warranty



PRECISION DIGITAL =

Dosing Systems www.fluidprodosingsystems.com.au



## **KEY FEATURES**

The PD6801 explosion-proof process meter brings modern design, easy readability, and enhanced functionality to hazardous areas around the world. The PD6801 features a clearly labeled feet and inches display. The feet and inches display is easily read and understood, providing quick and easy to comprehend information to operators. The meter can display in eighths or sixteenths of an inch. It includes a volume scale display feature and can be seen under varied lighting conditions, from wide angles, and from a distance.

## Easy to Understand Feet & Inches Display

The main display is 0.6" high and shows clearly labeled feet and inches up to 399 feet, 11 and 15/16 inches. The high contrast, backlight LCD display is easy to read from far away and under various lighting conditions. Feet and inches are clearly labeled. Fractions of an inch may be displayed as eighths, sixteenths, or turned off, displaying only full feet and inches.

## Second Display for Tag, Volume, or Percent

The second display is 0.4" high and shows either a custom tag, volume, or percent full with seven alphanumeric characters. A custom tag is programmable for any seven alphanumeric digits. The 14-segment display makes the tag easy to read, and it can include lower and upper-case letters. This is ideal for identification or material labels. Volume may be displayed from 0 to 9999999, with or without an alternating tag. Percent full may also be displayed, with or without an alternating tag. The percent is clearly labeled with PCT.

## 20-Segment Tank Level Indicator

A 20-segment tank level indicator gives a clear indicator of height at a glance. When a high level alarm is triggered, the tank level indicator will flash the segment indicating the alarm level. High and low level alarm indicators located with the tank level indicator will flash to alert an operator to the alarm condition. The tank level indicator may be scaled independently of the analog input scale, so the tank indicator may display as full at less than 20 mA. This is ideal for level transmitters that output less than 20 mA at the maximum height of the tank or pit depth.

## **Through-Glass SafeTouch Buttons**

The PD6801 is equipped with four sensors that operate as through-glass buttons so that it can be programmed and operated without removing the cover (and exposing the electronics) in a hazardous area. These buttons can be disabled for security by selecting the LOCK setting on the switch located on the connector board in the base of the enclosure. To actuate a button, press one finger to the glass directly over the marked button area.

## Modern, Sleek and Practical Enclosure

The first thing customers notice about a product is its enclosure and the ProtEX-F&I really shines here. The PD6801 is available in aluminum and stainless steel with two ¾" or M20 conduit connections. The built-in mounting flange makes for convenient wall or pipe mounting and there is even a slot on the back of the enclosure for centering on the pipe.

## **INSTALLATION**

### **Perfect & Secure Fit Every Time**

The internal cast rails ensure the ProtEX assembles together perfectly, quickly and securely; and everything lines up for optimal viewing every time. There are no standoffs to worry about breaking or getting out of alignment. Two spring-loaded, self-retaining, thumbscrews make the assembly a snap.

### **Installation Flexibility**

The PD6801's rotatable display/meter module along with two available conduit connections provide for numerous installation options. The display can be rotated in 90° increments. Rotate it 90° for horizontal mounting. Wiring can then be routed to either the top conduit connection, or from below to the opposite conduit connection. Use both conduit connections for through-wiring in any plane.



## **Easy Wiring & Service**

Unscrew the two captured thumb screws and unplug a connecting cable and the display/meter module is simply and completely removed. A heavy duty terminal block is then easily accessed and wired. It is clearly marked to prevent wiring errors. The display/meter module can be removed *without breaking the loop.* As such, it can be serviced without the need to uninstall the entire product.



### Wide Viewing Angle

The window and display module have been optimized to provide a wide viewing arc of approximately 80°, nearly twice that of the competition! The PD6801 is designed to be looked at.

### **Environmentally Tough**



ProtEX Series meters not only look great with their modern, smooth die cast aluminum and stainless steel enclosures, but they can be installed virtually anywhere. The NEMA 4X / IP68 enclosure provides serious protection from the elements, high impact, corrosion and electrical interference. The ProtEX-F&I PD6801 will operate over a temperature range of -40 to 75°C (-40 to 167°F). Below -40°C, the display will cease functioning, however, the instrument is approved to be installed in locations where the temperature goes down to -55°C.

## **INPUT SIGNAL CONDITIONING**

## Volume Scale

An independent second display scale of the 4-20 mA input allows volume to be shown on the lower display. The volume scaling is fully independent of the level scale.

### **Multi-Point Linearizer**

Up to 32 linearization points can be selected for the level indicator under the Multipoint menu. The volume scale has an independent 32-point linearizer. Multi-point linearization can be used to linearize the display for non-linear signals, such as when measuring volume using level transmitters on odd-shaped tanks. The level scale and volume scale may use different numbers of linearization points.

### **Live Input Calibration**

In lieu of meter scaling, the meter can be calibrated with a precision signal source. This is done at any two points along the scale. Using this method, the operator can set a "best fit straight line" for non-linear input spans.

## **ADDITIONAL FEATURES**

## **Open Collector Output Alarm & Indication**

The PD6801 has an open collector output that may function as a high or low alarm. When in an alarm condition, the display will flash, and a HI or LO symbol is displayed. The alarm has an adjustable deadband (the difference between the set and reset points). The alarm is acknowledged by pressing the ENTER button.

### **Password Protection**

A 5-digit password prevents unauthorized changes to the programmed parameter settings. The lock symbol is displayed to show that settings are protected. If the meter is password protected, the meter will display the message LOCKED when the Menu button is pressed.

## ACCESSORIES

### PDA6846-SS 2" U-Bolt Kit



The PDA6846-SS stainless steel U-Bolt Kit provides a convenient way to mount the meter to 1.5" or 2" pipes.

Model	Description
PDA6846-SS	2" Stainless Steel U-Bolt Kit with One U-Bolt

## **PDA-SSTAG Stainless Steel Tag**



The PDA-SSTAG is a laser etched stainless steel tag that can be customized with three lines of text. Each tag comes with a stainless steel wire and lead seal for easy mounting wherever you need.

Model	Description
PDA-SSTAG	Stainless Steel Tag

## 24 VDC Transmitter Power Supply



The PDA1024-01 24 VDC power supply can be used for a variety of functions like powering 4-20 mA transmitters. It can be mounted on a <u>PDA1002</u> DIN rail.

Model	Description
PDA1024-01	24 VDC Transmitter Power Supply
PDA1002	6" DIN Rail Mounting Kit

#### PDA1024-01 Specifications

Input Voltage	85-264 VAC; 120-370 VDC	
Output Voltage	21.6-29 VDC; 1.5 A rated current.	
Input	47-63 Hz	
Frequency		
AC Current	115 VAC: 0.88 A; 230 VAC: 0.48 A	
Connections	Screw terminals	
Overload	105-160% rated output power. Constant current	
Protection	limiting, recovers automatically after fault	
	condition is removed	
Operating	-30 to 60°C (-22 to 140°F)	
Temperature		
Vibration	10-500 Hz, 2G 10 min./1 cycle, period for 60	
	min. each along X, Y, Z axes	
Safety	UL 508 Listed and UL Recognized Component	
Standards		
Dimensions	1.40" x 3.50" x 2.10"	
	(35 mm x 90 mm x 54.5 mm)	
	(W x H x D)	
Warranty	1 year parts & labor	

#### **WARNING**

 PDA1024-01 does not carry hazardous area approvals and is thus not suitable for location in hazardous areas. The use of additional protective devices may allow it to be installed in a safe area and connected to a device in a hazardous area. User should consult a professional engineer to determine suitability of these products for their specific application.

## **USEFUL TOOLS**

## PD9501 Multi-Function Calibrator



This PD9501 Multi-Function Calibrator has a variety of signal measurement and output functions, including voltage, current, thermocouple, and RTD.

Model	Description
PD9501	Multi-Function Calibrator

## PD9502 Low-Cost Signal Generator



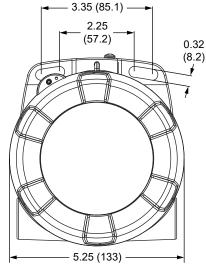
The PD9502 is a low-cost, compact, simple to use 4-20 mA or 0-10 VDC signal generator. It can easily be set for 0-20 mA, 4-20 mA, 0-10 V or 2-10 V ranges. Signal adjustment is made with a one-turn knob. A 15-27 VDC wall plug is provided with the instrument. Optional USB power bank is available.

Model	Description	
<u>PD9502</u>	Low Cost Signal Generator	
PDA1001	USB Power Bank	

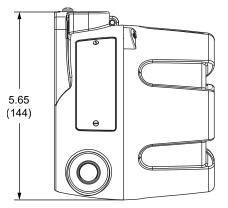
## PD6801 ProtEX-F&I Explosion-Proof Process & Level Meter

## DIMENSIONS

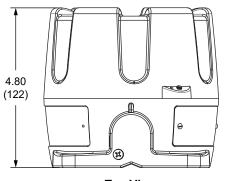
Units: Inches (mm)







Side View

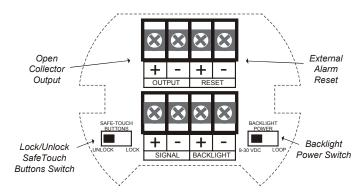






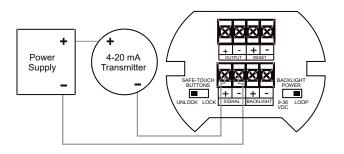
## CONNECTIONS

### **Connectors Labeling**

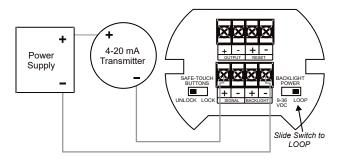


## WIRING DIAGRAMS

For existing applications, one of the great benefits of looppowered meters is that they get their power directly from the 4-20 mA loop and thus require no additional wiring. All a user has to do is break the existing loop and wire in the meter.



#### 4-20 mA Input Connection without Backlight



4-20 mA Input Connection with Backlight

See LIM6801 manual for complete wiring instructions

## **SPECIFICATIONS**

Except where noted all specifications apply to operation at +25°C.

### General

Display	Feet & Inches	0.60" (15.2 mm) high 0 to 699 <sup>FT</sup> 11 <sup>15/16</sup> <sup>IN</sup> 7-segment, programmable 1/16 or 1/8 fraction display
	Seven characters	0.4" (10.2 mm) high
	(Tag &/or Volume)	14-segment, 7-digits
	Tank Level Indicator	20-segments
Display Orientation	Display may be mour 270° from default orie	nted at 90° increments up to entation.
Display Assignment	Upper display: Feet & inches Lower display may be assigned to custom unit or tag, volume, volume and tag, percent height, percent height and tag, or off.	
Display Update Rate	Ambient > -25°C: 2 U Ambient < -25°C: 1 U	pdates/Second
Backlight	White; Loop-powered or externally powered. Backlight can be enabled or disabled via alternative wiring of terminal block. Loop- powered backlight brightness will increase as the input signal current increases. Externally powered backlight has consistent brightness.	
Externally	Voltage Range: 9-36	VDC
Powered Backlight	Supply V 9 VDC 1	2 VDC 24 VDC 36 VDC
Backlight	Max Pwr 0.2 W 0	.25 W 0.5 W 0.75 W
Overrange and Underrange	Level display flashes to 699 <sup>FT</sup> 11 <sup>15</sup> / <sub>16</sub> <sup>™</sup> Volume display flashes 9999999 if overrange, -999999 if underrange.	
Programming Method	Four SafeTouch through-glass buttons when cover is installed. Four internal pushbuttons when cover is removed.	
Noise Filter	Programmable L0, م	Ed, HI, or DFF
Recalibration	Recalibration is recommonths.	mmended at least every 12
Max/Min Display		ached by the process are he user or until power to ff.
Password	Programmable passw of programmed settin	vord restricts modification
Non-Volatile Memory	All programmed setti volatile memory for a power is lost.	ngs are stored in non minimum of ten years if
Normal Mode Rejection	64 dB at 50/60 Hz	
Environmental	Relative humidity: 0 t	167°F) range: 167°F) ure range:
Connections		ept 12 to 22 AWG wire
Mounting	May be mounted dire Built-in flange for wal 2½" or DN 40 to 65 m	I mounting or NPS 11/2" to

5.65" x 5.25" x 4.86" (W x H x D)	
( 8)	
	( 0,
www.predig.com for co	
4-20 mA	
±0.03% of calibrated span ±1 count	
Without Backlight (or w/Ext. Powered)	With Loop Powered Backlight
3.0 VDC @ 20 mA	6 VDC @ 20 mA
150 Ω @ 20 mA	300 Ω @ 20 mA
50 PPM/°C from -40 to	o 75°C ambient
2 to 32 points, level and volume independently	
· · ·	
An Error message will appear if input 1 and input 2 signals are too close together.	
Input RangeMinimu4-20 mA0.10 mA	u <mark>m Span Input 1 &amp; Input</mark> A
Over current protectio	n to 2 A max
The meter does not in	terfere with existing HAR
communications; it displays the 4-20 mA primar variable and it allows the HART communication to pass through without interruption. The meter is not affected if a HART communicator is connected to the loop. The meter does not	
	(144 mm x 133 mm x 1 Aluminum: 4.8 lbs (2.1 Stainless Steel: 8.7 lbs 3 years parts and labo Information and Terms www.predig.com for c 4-20 mA $\pm 0.03\%$ of calibrated s Without Backlight (or w/Ext. Powered) 3.0 VDC @ 20 mA 150 $\Omega$ @ 20 mA 50 PPM/°C from -40 to 2 to 32 points, level ar programmed. Input 1 & Input 2: 0.10 An Error message will 2 signals are too close Input Range Minimu 4-20 mA 0.10 m/ Over current protectio The meter does not in communications; it dis variable and it allows to pass through withou meter is not affected if

## **Open Collector Output**

Rating	Isolated open collector, sinking NPN 30 VDC @ 150 mA max.
Alarm Output	Assign to level or volume for high or low alarm trip point.
Deadband	0-100% FS, user selectable
Acknowledge	Front panel ENTER button and external RESET terminals resets output and screen indication.

### Enclosure

Material	AL Models: ASTM A413 LM6 die-cast aluminum,
	copper-free, enamel coated
	SS Models: ASTM A743 CF8M investment-cast
	316 stainless steel
Gasket (O-Ring)	Fluoroelastomer
Rating	NEMA 4X, IP68 Explosion-proof
Color	AL: Blue; SS: Silver
Window	Borosilicate glass
Conduits	PD6801-0K1: Two 3/4" NPT
	PD6801-0K1-M20: Two M20
	PD6801-0K1-SS: Two 3/4" NPT
	PD6801-0K1-SS-M20: Two M20
Flange	Built-in flange for wall and pipe mounting
Tamper-Proof Seal	Cover may be secured with tamper-proof seal
ATEX & IECEx	Flame-proof protection
	🐵 ll 2 G D
	Ex db IIC Gb
	Ex tb IIIC Db
	IP66/IP68
	Tamb: -55°C to +85°C
	Certificate Number: Sira 19ATEX1252U
	Certificate Number: IECEx SIR 19.0075U
CSA	Class I, Division 1, Groups A, B, C, D
	Class II, Division 1, Group E, F, G
	Class III
	Ex db IIC Gb; Ex tb IIIC Db
	Class I, Zone 1, AEx db IIC Gb
	Zone 21, AEx tb IIIC Db
	IP66/IP68/TYPE 4X
	Tamb: -55°C to +85°C
	Certificate Number: CSA 19.80011200U
UL	Class I, Division 1, Groups A, B, C, D
	Class II, Division 1, Groups E, F, G
	Class III
	Class I, Zone 1, AEx db IIC Gb
	Zone 21, AEx tb IIIC
	Ex db IIC Gb; Ex tb IIIC Db
	IP66/IP68/TYPE 4X
	Tamb: -55°C to +85°C
	Certificate Number: E518920

## **General Compliance Information**

## **Electromagnetic Compatibility**

<b>_</b>	• •
EMC Emissions	<ul> <li>CFR 47 FCC Part 15 Subpart B Class A emissions requirements (USA)</li> </ul>
	<ul> <li>ICES-003 Information Technology emissions requirements (Canada)</li> </ul>
	<ul> <li>AS/NZS CISPR 11 Group 1 Class A ISM emissions requirements (Australia/New Zealand)</li> </ul>
	• EN 55011 Group 1 Class A ISM emissions requirements (EU)
	<ul> <li>EN 61000-6-4 Emissions requirements for Heavy Industrial Environments - Generic</li> </ul>
EMC Emissions and Immunity	EN 61326-1 EMC requirements for Electrical equipment for measurement, control, and laboratory use – industrial use
Product Ratin	gs and Approvals
CSA	Explosion-proof for use in: Class I, Division 1, Groups B, C, D Class II, Division 1, Groups E, F, G Class III, Division 1, T6 Ex d IIC T6 Ta = -55°C to +75°C Enclosure: Type 4X & IP66/68 Certificate Number: CSA 11 2325749
ATEX	Explosion-proof for use in: II 2 G D Ex db IIC T6 Gb Ex tb IIIC T85°C Db IP68 Ta = -55 to 75°C
	Certificate Number: Sira 10ATEX1116X

Ta = -55 to 75°C

Certificate Number: IECEx SIR 10.0056X

**Note:** The above approvals are for the enclosure only. See next column for approval on the entire instrument.

## **ORDERING INFORMATION**

PD6801 Explosion	-Proof Meter • Aluminum Enclosure	
Model	Description	
PD6801-0K1	Explosion-Proof Loop-Powered Feet & Inches Level Meter with Backlight and Two 3/4" Conduit Openings	
PD6801-0K1-M20	Explosion-Proof Loop-Powered Feet & Inches Level Meter with Backlight and Two M20 Conduit Openings	
PD6801 Explosion-Proof Meter • Stainless Steel Enclosure		
Model	Description	
PD6801-0K1-SS	Explosion-Proof Loop-Powered Feet & Inches Level Meter with Backlight and Two 3/4" Conduit Openings	
	Two 3/4 Conduit Openings	

### **Accessories**

Model	Description
PDAPLUG50	1/2" NPT 316 Stainless Steel Conduit Plug with Approvals
PDAPLUGM20	M20 316 Stainless Steel Conduit Plug with Approvals
PDAADAPTER-50M-75F	M-1/2" NPT to F-3/4" NPT Adapter with Approvals
PDAADAPTER-50M-M20F	M-1/2" NPT to F-M20 Adapter with Approvals
PD9501	Multi-Function Calibrator
PD9502	Low-Cost Signal Generator
PDA1001	USB Power Bank
PDA1002	6" DIN Rail Mounting Kit
PDA1024-01	24 VDC Power Supply for DIN Rail
PDA-SSTAG	Stainless Steel Tag
PDA6846-SS	2" Stainless Steel U-Bolt Kit with One U-Bolt

**Note:** Unless otherwise specified, the above accessories do not carry hazardous area approvals and are thus not suitable for location in hazardous areas.



Cancer and Reproductive Harm - www.P65Warnings.ca.gov

#### Disclaimer

The information contained in this document is subject to change without notice. Precision Digital Corporation makes no representations or warranties with respect to the contents hereof, and specifically disclaims any implied warranties of merchantability or fitness for a particular purpose.

©2023 Precision Digital Corporation. All rights reserved.

## PRECISION DIGITAL CORPORATION

233 South Street • Hopkinton MA 01748 USA Tel (800) 343-1001 • (508) 655-7300 www.predig.com LDS6801\_D 06/23

